

Module 2 Online Netiquette

www.lgbtiqyouthnet.eu

This resource is licensed under CCBY 4.0



Co-funded by the European Union



Table of Contents

In this module, we will discuss Online Netiquette, its meaning and how we can make sure our online interactions are respectful and constructive.

www.**lgbtiqyouthnet**.eu

01 Definition of Online Netiquette

02 The Core Principles of Netiquette

03 Netiquette in Different Online Environments

04 Strategies for Improving Online Interactions

05 Common Mistakes and Resolving Conflicts

This project has been funded with support from the European Commission. This publication [communication] reflects the views only of the author, and the Commission cannot be held responsible for any use, which may be made of the information contained therein KA220-YOU-759CD672

Definition of Online Netiquette



Defining Online Netiquette

Online Netiquette, often abbreviated as "netiquette," refers to the etiquette or the set of guidelines for courteous communication in the online environment. It's essentially about maintaining respectful and considerate interactions over the internet, like traditional etiquette in face-to-face interactions. This includes proper manners for various forms of digital communication such as sending emails, participating in online chats, and engaging on social media platforms.

Netiquette covers a broad spectrum of online behaviour, ensuring that interactions are pleasant, comfortable, and effective. It helps avoid misunderstandings and conflicts by guiding how to behave appropriately in various online settings. The concept emphasises respect for others, even in the anonymity of the internet, where the lack of physical presence might otherwise lead to a disregard for decorum.

(Encyclopedia Britannica) (Merriam-Webster)

The Need for Netiquette

The need for Netiquette is crucial in today's digital environment where much of our communication occurs online. With increasing interactions on the Internet, from social media to professional emails, it becomes essential to ensure that these interactions are respectful and constructive. Adhering to netiquette guidelines helps prevent misunderstandings and conflicts, fostering a positive online community.

Moreover, proper online etiquette supports a culture of respect and courtesy, which is vital as these communications often lack the nonverbal cues seen in face-to-face interactions. This encourages a more thoughtful and considerate exchange of ideas, making the online space a more inclusive and supportive environment for all users.



"What is Netiquette?"

Watch the corresponding YouTube video, "What is Netiquette?" for further information on what Netiquette means.

What is Netiquette?

The Core Principles of Netiquette

EQUALITY





"Let your internet engagement show your inner beauty through online actions with Netiquette"

Shells Advertising



Core Principles of Netiquette

The core principles of Online Netiquette are essential guidelines that help maintain civility and respect in the digital communication landscape. Here are the fundamental principles, which will be expanded in subsequent slides:

- Respect for Others
- Clarity in Communication
- Privacy and Confidentiality
- Responsiveness
- Avoiding Aggression









Respect for Others

The principle of "Respect for Others" in Online Netiquette is foundational to fostering positive and constructive online interactions. This principle is centred on treating others as one would like to be treated, a guideline that echoes the golden rule applicable in both virtual and physical interactions.

- **Polite Communication:** Always use polite and considerate language when engaging online. This includes avoiding sarcasm and humour that could be misinterpreted due to the absence of non-verbal cues.
- Avoid Offensive Language: Refrain from using language that could be considered offensive, derogatory, or inflammatory. This not only promotes respect but also helps prevent misunderstandings and disputes.
- **Constructive Feedback:** When critiquing or disagreeing with others, focus on constructive feedback rather than personal criticism. This approach encourages a more receptive response and a positive dialogue.
- Inclusive Interaction: Be mindful of cultural and personal differences, ensuring that interactions do not exclude or marginalise others. Embrace diversity by being considerate of various backgrounds and perspectives.
- **Empathy:** Try to understand the other person's point of view, especially in conflicts. Recognising emotions and viewpoints can lead to more empathetic and effective communication.

Clarity in Communication

The principle of "Clarity in Communication" in Online Netiquette is crucial for ensuring that messages are understood as intended, reducing the potential for misunderstandings that can lead to conflicts. Here's how to achieve clarity in online communications:

- Use Simple Language: Opt for straightforward language rather than complex or jargon-filled expressions. Simple language helps ensure that your message is easily understood by a diverse audience.
- **Be Concise:** Keep your messages to the point. Long, rambling messages can confuse readers and dilute the main points. Being concise helps maintain the reader's attention and enhances understanding.
- **Proper Grammar and Punctuation:** Accurate grammar and punctuation are essential for conveying your message. Misplaced commas, for example, can alter the meaning of a sentence, while correct punctuation helps convey your tone, such as the difference between a statement and a question.
- **Proofread:** Before sending or posting your message, take a moment to review it for typos, grammatical errors, and clarity. This not only improves the readability of your message but also reflects a professional and considerate approach to communication.
- **Feedback for Understanding:** Especially in professional settings, ask for feedback to ensure your message was understood as intended. This can be as simple as a follow-up question or a confirmation request.

Privacy and Confidentiality

The principle of "Privacy and Confidentiality" in Online Netiquette is vital for safeguarding individuals' personal and sensitive information on the internet. This principle helps prevent unauthorised access, use, or dissemination of personal data. Here are the key aspects to consider:

- **Consent is Crucial:** Always obtain explicit consent before sharing information that is not yours. This includes personal details, photographs, or any content that may involve someone else's privacy.
- Sensitive Information: Be cautious about the type of information you share online. Details such as home addresses, financial information, and personal identifiers should be guarded closely and only shared when necessary and secure.
- Security Practices: Employ strong security measures such as using secure websites (look for HTTPS in the URL), enabling two-factor authentication, and being wary of public Wi-Fi when accessing or sharing personal information.
- **Respect Privacy Settings:** Pay attention to the privacy settings on social media platforms and other online forums. Make sure you understand how your information can be viewed and shared on these platforms and respect others' settings and preferences.
- Be Cautious with Links and Attachments: Avoid sending or opening unsolicited links and attachments, which can compromise your privacy and that of others. These can be used for phishing attacks or to spread malware.
- **Confidential Conversations:** When handling information meant to be confidential, ensure that the medium of communication is secure. Avoid discussing sensitive topics in public forums or where the information could be easily accessed by unintended recipients.



Responsiveness

The principle of "Responsiveness" in Online Netiquette is essential for maintaining effective and efficient communication. It emphasises the importance of acknowledging messages promptly to keep conversations flowing smoothly and to show respect for the time and effort of others. Here are several key aspects of responsiveness in digital communications:

- **Timely Acknowledgement:** Aim to respond to emails, messages, and other forms of communication promptly. This doesn't mean you must reply immediately, but you should provide a response within an appropriate timeframe, which may vary depending on the context or the norms of the communication channel.
- Setting Expectations: If you are unable to provide a detailed response quickly, it's considerate to send a brief reply acknowledging receipt and stating when the sender can expect a full response. This helps manage expectations and demonstrates that you value the sender's communication.
- **Prioritising Responses:** Some messages may require urgent attention while others can wait. Evaluate the urgency and importance of each communication to prioritise your responses accordingly.
- Automatic Replies: Utilise tools like auto-responders when you are away or unable to check your messages regularly. This informs others of your availability and when they can expect a reply.
- **Closing the Loop:** Ensure that all communications are concluded appropriately. If a discussion thread or request is complete, confirm this with your correspondent to prevent any loose ends.
- **Respectful Follow-ups:** If you haven't received a response to an important message, a polite follow-up can be appropriate. However, be mindful of the frequency and tone of your follow-ups to avoid appearing pushy.




Avoiding Aggression

The principle of "Avoiding Aggression" in Online Netiquette is critical for maintaining civility in digital interactions, especially when disagreements occur. It focuses on fostering constructive dialogue and preventing conflicts from escalating. Here are essential guidelines to follow:

- Maintain Politeness: Always approach online interactions with politeness. Even if you disagree with someone, expressing your views respectfully can prevent conversations from becoming hostile.
- Use Calming Language: Opt for words that are neutral and calming, avoiding language that could provoke or inflame emotions. Phrases like "I understand your point, but have you considered..." or "I see it differently, here's why..." can help keep the conversation constructive.
- Avoid Personal Attacks: Keep the discussion focused on ideas and facts rather than personal attributes. Critiquing someone's argument instead of their character fosters a more respectful and productive exchange.
- Take a Pause: If you find yourself getting emotionally charged, take a break from the conversation to cool down before responding. This can help you avoid saying something in the heat of the moment that you might regret later.
- Seek Common Ground: When disagreements arise, try to find areas of agreement that can serve as a foundation for resolving differences. Highlighting common interests or goals can reduce tension and lead to more amicable solutions.
- **Escalation Avoidance Tactics:** If a conversation starts to escalate, consider deescalating techniques such as acknowledging the other person's feelings, rephrasing your points in a less confrontational manner, or agreeing to revisit the topic later when both parties are calmer.

Embracing the principles of Online Netiquette is essential for fostering a respectful and productive digital environment. By adhering to the core principles—respect for others, clarity in communication, privacy and confidentiality, responsiveness, and avoiding aggression we can ensure that our online interactions are both effective and considerate.

These guidelines not only enhance our personal and professional communications but also contribute to a more inclusive and supportive online community. As digital interactions become increasingly integral to our daily lives, the importance of practicing good netiquette cannot be overstated. It is through these practices that we can build stronger, more respectful relationships in the digital world.



Netiquette in Different Online Environments



Netiquette in Different Online Environments

Netiquette, or internet etiquette, varies significantly across different online environments, adapting to the specific expectations and norms of each digital platform. Understanding these nuances is crucial for navigating the digital world respectfully and effectively. Here's a look at how netiquette applies in various online settings.




Email Netiquette

In professional and formal email communications, adhering to proper netiquette is essential for clear and respectful interactions. This includes using a clear subject line that reflects the email's content, employing formal greetings like "Dear [Name]" and a polite sign-off such as "Best regards." The email body should be concise and to the point, avoiding unnecessary details that could clutter the message Additionally attention to message. Additionally, attention to detail, such as checking for spelling and grammatical errors, reinforces professionalism and ensures the communication is both understood and taken seriously. These practices not only facilitate effective communication but also reflect positively on the sender's professionalism.



Social Media Netiquette

In the realm of social media, practising good netiquette is crucial given the public and potentially viral nature of content. It is important to be mindful of what is shared, ensuring not to post or repost personal content without the explicit consent of those involved. Additionally, engaging with others respectfully in comments and discussions is vital. This includes refraining from inflammatory or derogatory remarks and responding to others' posts in a manner that encourages positive interaction. The public nature of social media platforms means that content can quickly reach a wide audience, so maintaining a considerate and respectful online to positive digital presence is key communication.



Instant Messaging and Chat Apps

In the environment of instant messaging and chat apps, netiquette emphasises the importance of prompt responses, given the real-time nature of these platforms. This guick turnaround helps maintain the flow of conversation and shows attentiveness to the discussion. Using appropriate language is crucial; it should be suitable for the context-whether professional or casual-and clear enough to avoid misunderstandings. Emoticons can be particularly useful in these settings to convey tone, which can prevent the misinterpretation of a message's emotional intent. Additionally, being considerate of the other person's time is essential. This means being concise and to the point, avoiding overly lengthy messages that might take unnecessary time to read and respond to. These practices ensure that communications via instant messaging and chat apps are effective and respectful, facilitating smoother and more enjoyable interactions.



Virtual Meetings

In virtual meeting environments, good netiquette involves several key practices to ensure meetings are both productive and respectful. Punctuality is essential; joining the meeting on time demonstrates respect for all participants and helps keep the agenda on track. Muting your microphone when not speaking is also critical, as it prevents background noise from disrupting the flow of the meeting and allows the speaker to be heard clearly. Additionally, being presentable and attentive during video calls is important. This means dressing appropriately and focusing on the meeting, rather than multitasking, to show engagement and respect for the discussion at hand. These practices help maintain a professional and effective virtual meeting environment.



Online Gaming

In the context of online gaming, practising good netiquette is crucial for maintaining a friendly and enjoyable gaming environment. This includes demonstrating sportsmanship by being gracious in victory and dignified in defeat, which helps foster a positive atmosphere among players. It's also important to follow the game's community guidelines, which often include rules against cheating and abusive language. Communicating constructively and avoiding toxic behaviour, such as harassing or bullying other players, ensures that the gaming experience is enjoyable for everyone involved. Moreover, being cooperative and supportive of team members can enhance gameplay and lead to more successful outcomes in team-based games. These practices are key to building respectful interactions and a welcoming community in the gaming world.



Strategies for Improving Online Interactions



Strategies for Improving Online Interactions

In today's digital age, effective online interactions are not just beneficial; they are essential. Whether for educational purposes, professional meetings, or customer interactions, the quality of these communications can significantly influence the outcomes. This section explores various strategies to enhance online interactions, ensuring they are engaging, inclusive, and productive. From setting clear goals to utilising interactive tools and ensuring mobile optimisation, these strategies aim to improve the digital experience for all participants.

Clear Goals and Expectations

Establishing clear goals and expectations at the beginning of any online interaction or project is fundamental. This practice ensures that everyone involved has a unified understanding of the objectives and what they need to achieve. It helps in maintaining focus and driving efforts in a specific direction, which is particularly important in remote or virtual settings where direct supervision is limited.



Utilisation of Visual Aids

Visual aids like diagrams, videos, and infographics play a crucial role in enhancing understanding and engagement. In an online environment, where attention spans can be shorter, incorporating visual elements can break the monotony of text-heavy content and provide a clearer explanation of complex topics. They also cater to different learning styles, making information accessible to a broader audience.




Interactive Tools for Engagement

Tools such as breakout rooms in Zoom or real-time polls during webinars encourage active participation and can make online interactions more interactive. These features simulate a more dynamic environment and can replicate the collaborative aspects of in-person sessions. For example, breakout rooms allow for small group discussions, fostering deeper exploration of topics and building a sense of community among participants.



Feedback Mechanisms

Regular feedback is a cornerstone of effective communication and continuous improvement. In online interactions, soliciting feedback through surveys, quick polls, or open discussions can provide critical insights into what works and what doesn't. This feedback should be used constructively to adapt and enhance future interactions, ensuring that the content and delivery methods meet the participants' needs.



Mobile Optimisation

With the increasing use of mobile devices to access online content, ensuring that digital platforms are optimised for mobile is crucial. This involves responsive design, which guarantees that content is easily viewable and interactive on various devices, enhancing the user experience and accessibility.



Ensuring Privacy and Security

In an era where data breaches are common, maintaining privacy and security in online interactions builds trust and credibility. Implementing robust security measures, adhering to data protection laws, and being transparent about data usage policies are essential practices that reassure participants of their data's safety.



Promoting Active Learning

Techniques such as the thinkpair-share adapted for virtual settings encourage active learning and participation. By allowing learners to think independently, then discuss with a peer, and finally share with the larger group, this enhances strategy understanding and retention of information. It also makes the learning experience more engaging and interactive.



Common Mistakes and Resolving Conflicts



Common Mistakes in Online Interactions

- Lack of Clarity: Failing to communicate clearly can lead to misunderstandings and confusion. Using jargon, overly complex language, or vague statements can obscure the intended message.
- **Ignoring Cultural Differences:** Online platforms often bring together participants from diverse backgrounds. Not considering cultural sensitivities can lead to miscommunications and unintentional offence.
- **Overlooking Privacy Concerns:** Sharing sensitive information without proper consent or security measures can breach privacy and trust.
- **Neglecting Response Times:** Delayed responses in digital communication can create frustration and give the impression of disinterest or disrespect.



- Active Listening: Encourage all parties to express their viewpoints fully before responding. This shows respect and helps clarify misunderstandings.
- Address Issues Directly and Politely: Tackle conflicts head-on but maintain politeness. Avoid aggressive language and focus on the issue rather than personal attacks.
- Seek Common Ground: Find areas of agreement to build a foundation for resolution. Highlighting shared goals can redirect focus from conflict to collaboration.
- Use Mediators if Necessary: In unresolved or escalated conflicts, bringing in a neutral third party can help mediate and offer solutions that might not be apparent to those involved.

Preventing Future Conflicts

Establish Clear Guidelines: Set expectations for communication and behaviour online. Clear rules help prevent misunderstandings that could lead to conflicts.

Training and Awareness: Regular training sessions on effective communication, cultural competency, and conflict resolution can equip individuals with the skills needed to navigate online interactions smoothly.

Regular Feedback Mechanisms: Implement systems where participants can provide and receive feedback on interactions. This helps identify issues before they escalate and fosters a culture of continuous improvement.

Promote a Positive Culture: Encourage an environment of respect, inclusivity, and open communication. A positive online culture diminishes the chances of conflicts and increases collaboration.





www.lgbtiqyouthnet.eu

Any questions?

THANK YOU

